

22-23 Climate Survey for Students

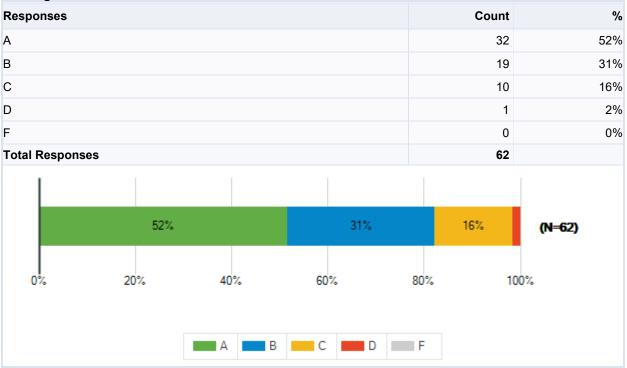
Survey Results

Pink Elementary

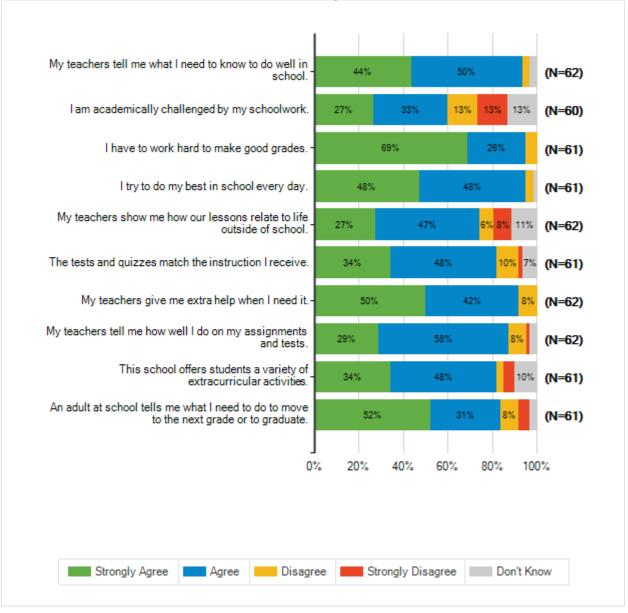
Lamar Consolidated ISD February 1 - March 21, 2023



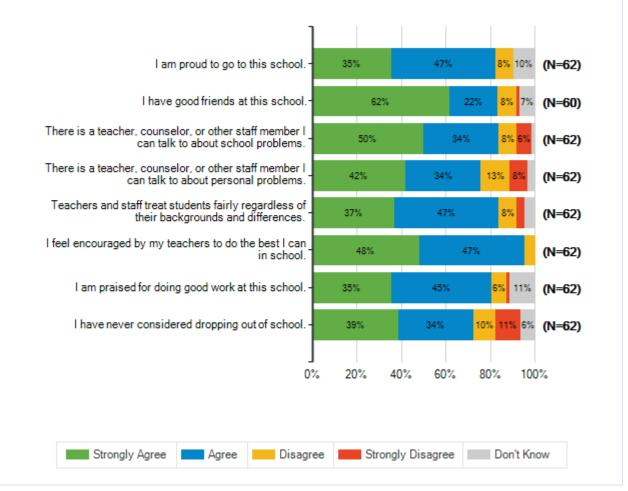
Students receive grades of A, B, C, D or F to report the quality of their work. What grade would you give the overall quality of the education at your school? On this scale, A represents outstanding, C is average and F is failing.



	ibsp			. fallouden at			
но	ow strongly do you agree or d	Strongly Agree	Agree	Disagree	Strongly Disagree	Don't Know	Total Responses
	My teachers tell me what I	27	31	2	0	2	
(a)	need to know to do well in school.	44%	50%	3%	0%	3%	62
	I am academically challenged	16	20	8	8	8	
(b)	by my schoolwork.	27%	33%	13%	13%	13%	60
		42	16	3	0	0	
(c)	I have to work hard to make good grades.	69%	26%	5%	0%	0%	61
		29	29	2	0	1	
(d)	I try to do my best in school every day.	48%	48%	3%	0%	2%	61
	My teachers show me how	17	29	4	5	7	
(e)	our lessons relate to life outside of school.	27%	47%	6%	8%	11%	62
	The tests and guizzes moteh	21	29	6	1	4	
(f)	The tests and quizzes match the instruction I receive.	34%	48%	10%	2%	7%	61
		31	26	5	0	0	
(g)	My teachers give me extra help when I need it.	50%	42%	8%	0%	0%	62
	My teachers tell me how well	18	36	5	1	2	
h)	I do on my assignments and tests.	29%	58%	8%	2%	3%	62
	This school offers students a	21	29	2	3	6	
(i)	variety of extracurricular activities.	34%	48%	3%	5%	10%	61
	An adult at school tells me	32	19	5	3	2	
(j)	what I need to do to move to the next grade or to graduate.	52%	31%	8%	5%	3%	61



&r	ıbsp						
Ho	ow strongly do you agree or d	lisagree wit	h each of th	e following sta	atements?		
		Strongly Agree	Agree	Disagree	Strongly Disagree	Don't Know	Total Responses
	I am proud to go to this	22	29	5	0	6	
(a)	school.	35%	47%	8%	0%	10%	62
	I have good friends at this	37	13	5	1	4	
(b)	I have good friends at this school.	62%	22%	8%	2%	7%	60
	There is a teacher, counselor,	31	21	5	4	1	
(c)	or other staff member I can talk to about school problems.	50%	34%	8%	6%	2%	62
	There is a teacher, counselor, or other staff member I can	26	21	8	5	2	
(d)	talk to about personal problems.	42%	34%	13%	8%	3%	62
	Teachers and staff treat	23	29	5	2	3	
(e)	students fairly regardless of their backgrounds and differences.	37%	47%	8%	3%	5%	62
	I feel encouraged by my	30	29	3	0	0	
(f)	teachers to do the best I can in school.	48%	47%	5%	0%	0%	62
	I am project for doing good	22	28	4	1	7	
(g)	I am praised for doing good work at this school.	35%	45%	6%	2%	11%	62
		24	21	6	7	4	
(h)	I have never considered dropping out of school.	39%	34%	10%	11%	6%	62

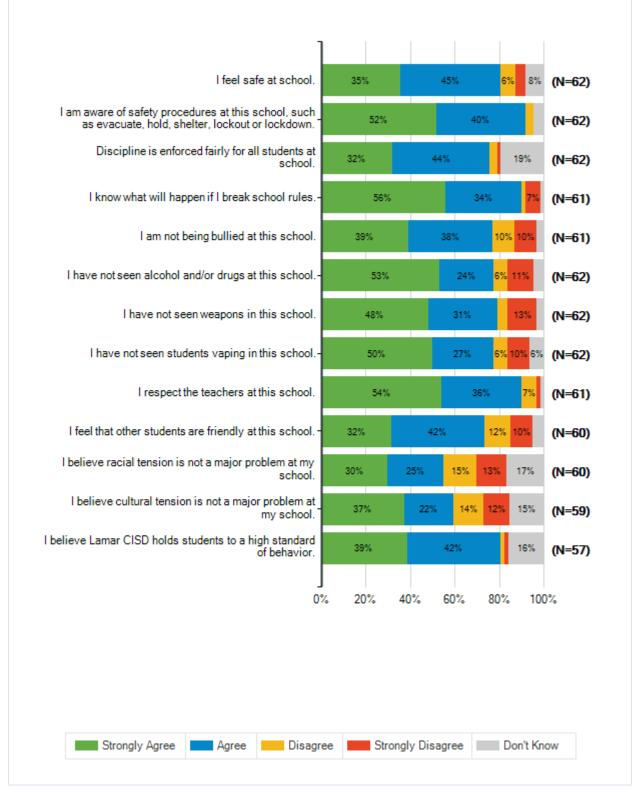


	w strongly do you agree or d						
		Strongly Agree	Agree	Disagree	Strongly Disagree	Don't Know	Total Response
	I receive support that	16	33	5	0	6	
a)	addresses my individual needs.	27%	55%	8%	0%	10%	60
	I receive the support I need to	31	23	4	3	1	
b)	prepare for the next grade level/life after high school.	50%	37%	6%	5%	2%	62
		24	25	8	0	4	
c)	My teacher(s) is/are available when needed.	39%	41%	13%	0%	7%	61
		13	29	12	6	2	
d)	I adapt to changes easily.	21%	47%	19%	10%	3%	62
		10	18	19	11	4	
e)	I handle frustrations well.	16%	29%	31%	18%	6%	62
	I can complete all my	10	28	9	5	10	
(f)	assignments in a timely manner.	16%	45%	15%	8%	16%	62
	I receive support that addres			27%	55%	<mark>8%</mark> 10% (N=60)
	I receive the support I ne grade le	ed to prepare evel/life after h	for the next high school.	50%	37	% <mark>6%</mark> (N=62)
	My teacher(s) is/ar	e available wł	nen needed	39%	41%	13% 7% (N=61)
	1	adapt to char	nges easily	21%	47%	19% 10% (N=62)
		I handle frustr	ations well	16% 29%	31%	18% 6% (N=62)
	I can complete all my assign	ments in a tim	ely manner	16% 4	5% 15'	<mark>% 8%</mark> 16% (N=62)
] 0%	20% 4	40% 60%	80% 100%	

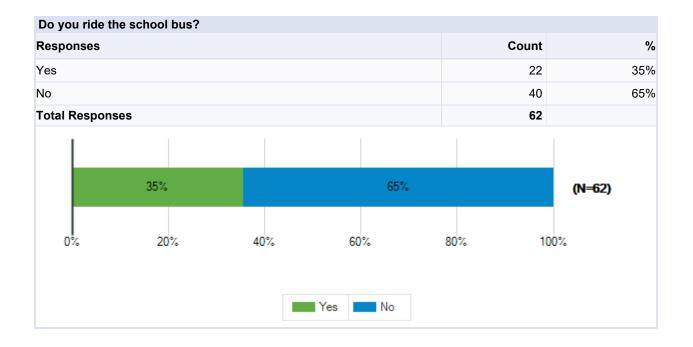
&n	bsp						
Но	w strongly do you agree or d	lisagree with	n each of th	e following st	atements?		
		Strongly Agree	Agree	Disagree	Strongly Disagree	Don't Know	Total Responses
	A principal, teacher, guidance counselor, or college & career facilitator has given	0	0	0	0	0	
(a)	career facilitator has given me advice on how to apply for scholarships.	0%	0%	0%	0%	0%	0
	A principal, teacher, guidance counselor, or college & career facilitator has given	0	0	0	0	0	0
b)		0%	0%	0%	0%	0%	
	A principal, teacher, guidance counselor, or college &	0	0	0	0	0	
(c)	career facilitator has explored post-high school career and education paths with me.	0%	0%	0%	0%	0%	0
	т	nere were r	o respon	ses to this q	uestion.		
		lete were i	lo respons	ses to this q	uestion.		

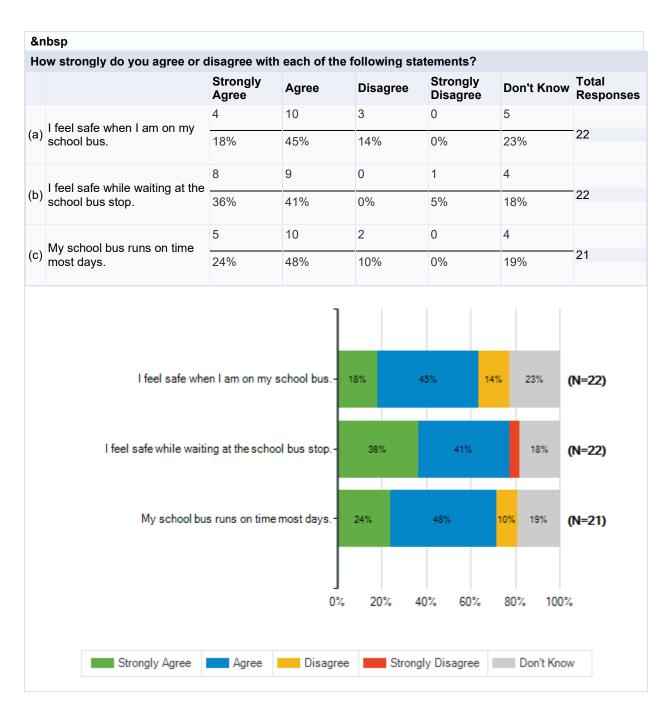
	w strongly do you agree or c	lisagree wit	h each of th	e following sta	atements?		
		Strongly Agree	Agree	Disagree	Strongly Disagree	Don't Know	Total Responses
	My paranta/guardiana aak ma	39	18	2	1	2	
(a)	My parents/guardians ask me about my day at school.	63%	29%	3%	2%	3%	62
	My parents/guardians	11	28	11	7	5	
b)	participate in school activities with me.	18%	45%	18%	11%	8%	62
	My parents/guardians communicate with my	23	23	9	1	5	
(c)	teachers about how I am doing in school.	38%	38%	15%	2%	8%	61
	My parents/guardians or other family members help	32	22	4	2	2	
(d)	me with my homework if I ask.	52%	35%	6%	3%	3%	62
	My parents/guardians ask m	e about my da	ayatschool	63%		29% ((N=62)
	My parents/guardians ask m My parents/guardians parti	-			45% 1		(N=62) (N=62)
	My parents/guardians parti	cipate in scho	ool activities with me.	18%		8% 11% 8% ((N=62)
	My parents/guardians parti My parents/guardians comm	cipate in scho	ool activities with me.		45% 1	8% 11% 8% (
	My parents/guardians parti My parents/guardians comm about I My parents/guardians or other	cipate in scho nunicate with how I am doin	ool activities with me. my teachers g in school. ers help me	18%		8% 11% 8% (15% 8% ((N=62)
	My parents/guardians parti My parents/guardians comm about I My parents/guardians or other	cipate in scho nunicate with r how I am doin family memb	ool activities with me. my teachers g in school. ers help me	18% 4 38%	38%	8% 11% 8% (15% 8% ((N=62) (N=61)
	My parents/guardians parti My parents/guardians comm about I My parents/guardians or other	cipate in scho nunicate with r how I am doin family memb	ool activities with me. my teachers g in school. ers help me	18% 4 38% 52%	38%	8% 11% 8% (15% 8% ((N=62) (N=61) (N=62)

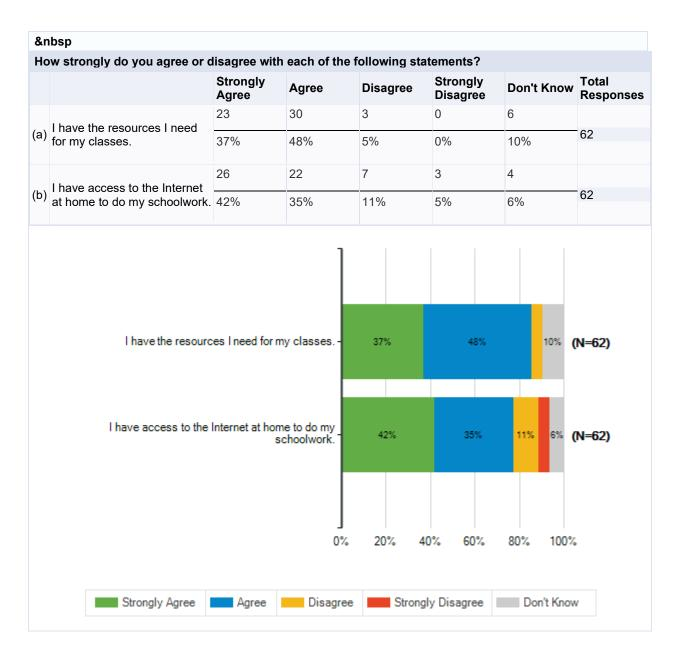
	bsp w strongly do you agree or d	isaaroo witi	ach of th	e following et	tomente?		
по	w strongly do you agree of d	Strongly Agree	Agree	Disagree	Strongly Disagree	Don't Know	Total Responses
		22	28	4	3	5	
(a)	l feel safe at school.	35%	45%	6%	5%	8%	62
	I am aware of safety	32	25	2	0	3	
(b)	procedures at this school, such as evacuate, hold, shelter, lockout or lockdown.	52%	40%	3%	0%	5%	62
		20	27	2	1	12	
(c)	Discipline is enforced fairly for all students at school.	32%	44%	3%	2%	19%	62
		34	21	1	4	1	
(d)	I know what will happen if I break school rules.	56%	34%	2%	7%	2%	61
		24	23	6	6	2	
(e)	I am not being bullied at this school.	39%	38%	10%	10%	3%	61
		33	15	4	7	3	
(f)	I have not seen alcohol and/or drugs at this school.	53%	24%	6%	11%	5%	62
		30	19	3	8	2	
(g)	I have not seen weapons in this school.	48%	31%	5%	13%	3%	62
		31	17	4	6	4	
(h)	I have not seen students vaping in this school.	50%	27%	6%	10%	6%	62
		33	22	4	1	1	
(i)	I respect the teachers at this school.	54%	36%	7%	2%	2%	61
		19	25	7	6	3	
(j)	I feel that other students are friendly at this school.	32%	42%	12%	10%	5%	60
	I believe racial tension is not	18	15	9	8	10	
(K)	a major problem at my school.	30%	25%	15%	13%	17%	60
	I believe cultural tension is	22	13	8	7	9	
(I)	not a major problem at my school.	37%	22%	14%	12%	15%	59
	I believe Lamar CISD holds	22	24	1	1	9	
m)	students to a high standard of behavior.	39%	42%	2%	2%	16%	57

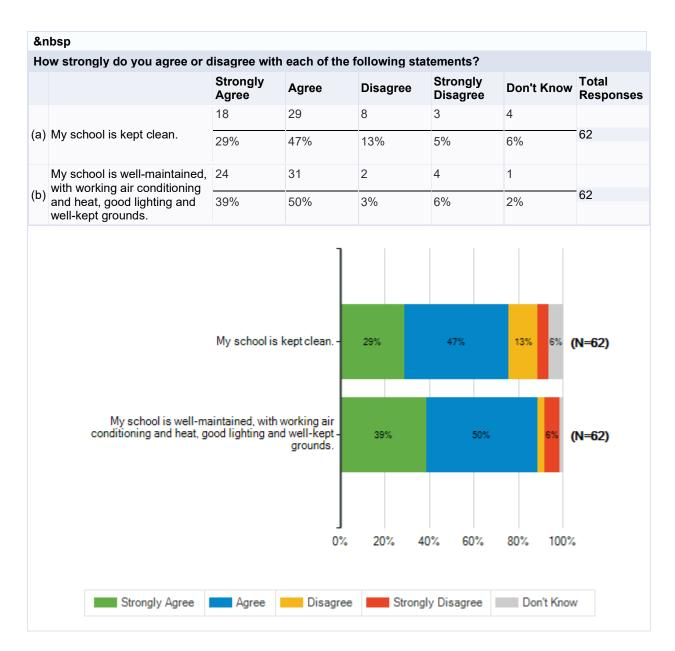


	llying						
		Strongly Agree	Agree	Disagree	Strongly Disagree	Don't Know	Total Responses
	If I tell a teacher or other adult	29	20	5	3	5	
a)	that someone is bullying me, that person will do something to help.	47%	32%	8%	5%	8%	62
	Studente here meke it eleer	14	21	12	6	9	
b)	Students here make it clear that bullying is not tolerated.	23%	34%	19%	10%	15%	62
	-	35	14	3	1	7	
(c)	Teachers here make it clear that bullying is not tolerated.	58%	23%	5%	2%	12%	60
	If I tell a teacher or ot bullying me, that person v			47%	32%	8% 8% (N=62)
	bullying me, that person v	will do somet	hing to help. [–]	47%	32%	8% 8% (N=62)
		will do somet	hing to help. [–]		32% 4% 19%		N=62) N=62)
	bullying me, that person v	will do somet t clear that bu	hing to help. ⁻ Illying is not tolerated.			10% 15% (-
	bullying me, that person v Students here make it	will do somet t clear that bu	hing to help. Illying is not tolerated.	23% 3	4% 19%	10% 15% (N=62)
	bullying me, that person v Students here make it	will do somet t clear that bu	hing to help. Illying is not tolerated.	23% 3	4% 19%	10% 15% (N=62)
	bullying me, that person v Students here make it	will do somet t clear that bu	hing to help. Illying is not tolerated.	23% 3	4% 19%	10% 15% (N=62) N=60)
	bullying me, that person v Students here make it	will do somet t clear that bu	hing to help. Illying is not tolerated. Illying is not tolerated.	23% 3	4% 19%	10% 15% (% 12% (N=62) N=60)





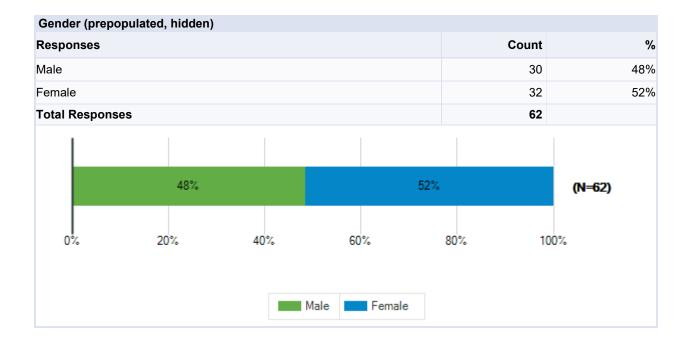




		Strongly Agree	Agree	Disagree	Strongly Disagree	Don't Know	Total Responses
	All students have equitable	26	18	6	0	11	
	access and opportunity to succeed.	43%	30%	10%	0%	18%	61
	The district distributes	20	13	6	1	21	
	resources equitably to all schools in the district.	33%	21%	10%	2%	34%	61
	The campus equitably	21	13	4	0	23	
(c)	represents students and families of diverse backgrounds.	34%	21%	7%	0%	38%	61
	Cumieulum meteriale ere	18	9	7	0	25	
	Curriculum materials are culturally diverse.	31%	15%	12%	0%	42%	59
	All students have equitable	access and o	pportunity to succeed.	43%	30%	10% 18% ((N=61)
	-		succeed.	43%		<mark>10%</mark> 18%	(N=61)
	All students have equitable The district distribute	s resources e	succeed.	43% 33%			(N=61) (N=61)
	-	s resources e schools i sents students	quitably to all n the district.			34%	
	The district distribute	s resources e schools i sents students of diverse b	quitably to all n the district. and families ackgrounds.	33% 34%	21% 10%	34% 38%	(N=61)
	The district distribute The campus equitably repres	s resources e schools i sents students of diverse b	quitably to all n the district. and families ackgrounds.	33% 34%	21% 10% 21% 7%	34% 38%	(N=61) (N=61)

		Strongly Agree	Agree	Disagree	Strongly Disagree	Don't Know	Total Responses
	School leaders and staff at	33	19	2	0	7	
a)	my school are welcoming to families of all cultures.	54%	31%	3%	0%	11%	61
	School leaders and staff at my school are welcoming to	27	19	1	0	14	
b)	families of all economic backgrounds.	44%	31%	2%	0%	23%	61
	School leaders and staff at my school are welcoming to	29	25	2	0	5	
c)	families of all races/ethnicities.	48%	41%	3%	0%	8%	61
	School leaders and staff at	31	20	3	0	6	
d)	my school are welcoming to families of all religions.	52%	33%	5%	0%	10%	60
	School leaders and staff at my school are welcoming to	31	20	1	0	8	
e)	families who speak languages other than English.	52%	33%	2%	0%	13%	60
	School leaders and staff at my		elcoming to _ all cultures.	54%	315	% ^{11%} ((N=61)
	School leaders and staff at my families of al	school are w leconomic ba		44%	31%	23%	(N=61)
	School leaders and staff at my famili	school are w es of all races	elcoming to /ethnicities.	48%	41%	8% (N=61)
	School leaders and staff at my	school are w families of a	elcoming to all religions.	52%	33%	6 10% ((N=60)
	School leaders and staff at my families who speak lang			52%	33%	6 13% ((N=60)
			0%	. 20% 4	40% 60%	80% 100%	

lesp	onses				Count	%
					62	100%
					0	0%
					0	0%
		0				0%
					0	0%
0				0	0%	
1				0	0%	
2	_				0	0%
otai	Responses				62	(N=62)
5-						100%
6 -	0%					
7 -	0%					
8-	0%					
9 -	0%					
10 -	0%					
11 -	0%					
	0%					
12 -	0%					

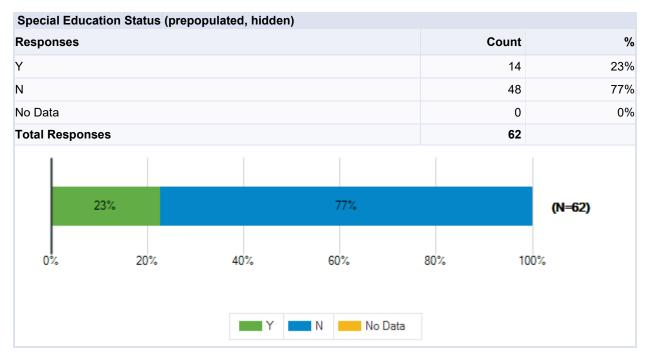


Free or Reduced Price Meal St	atus (prepopula	ited, hidden)					
Responses				Count	%		
NOT ECON DIS				0	0%		
ELIGIBLE FREE				6	10%		
No Data				56	90%		
ELIGIBLE REDUCE							
OTH ECON DISADV				0	0%		
Total Responses				62			
NOT ECON DIS- 0% ELIGIBLE FREE - 10%							
No Data -				90%			
ELIGIBLE REDUCE - 0%							
OTH ECON DISADV- 0%							
J 0%	20%	40%	60%	80%	100%		

Language Spoken at Home(prepopulated, hidden)		
Responses	Count	%
AFRIKAANS	0	0%
AKAN	0	0%
ALBANIAN, TOSK	0	0%
AMHARIC	0	0%
ARABIC	0	0%
BALINESE	0	0%
BENGALI	0	0%
BOSNIAN	0	0%
BURMESE	0	0%
CAMBODIAN	0	0%
CANTONESE	0	0%
CEBUANO	0	0%
CHAOCHOW/TEOCHIU	0	0%
CHINESE	0	0%
CROATIAN	0	0%
CROW	0	0%
CZECH	0	0%
EFIK	0	0%
ENGLISH	30	48%
ESKIMO	0	0%
ESTONIAN	0	0%
ETHIOPIC	0	0%
EWE	0	0%
FARSI	0	0%
FINNISH	0	0%
FRENCH	0	0%
FUKIEN/HOKKIEN	0	0%
GERMAN	0	0%
GUJARATI	0	0%
HAINANESE	0	0%
HAITIAN-CREOLE	0	0%
НАККА	0	0%
HAUSA	0	0%
HEBREW	0	0%
HINDI	0	0%
HUNGARIAN	0	0%
IBO/IGBO	0	0%
ILONGGO	0	0%

22-23 Climate Survey		
INDONESIAN	0	0%
ITALIAN	0	0%
JAPANESE	0	0%
KACHE	0	0%
KONKANI	0	0%
KOREAN	0	0%
KRIO	0	0%
KURDISH	0	0%
LAOTIAN	0	0%
LINGALA	0	0%
LITHUANIAN	0	0%
LUGANDA	0	0%
MALAY	0	0%
MALAYALAM	0	0%
MANDARIN	0	0%
MANDE	0	0%
MARATHI	0	0%
NATIVE AMERICAN LANGUAGES	0	0%
NEPALI	0	0%
NORWEGIAN	0	0%
No Data	1	2%
ORIYA	0	0%
OTHER LANGUAGES	0	0%
PANJABI	0	0%
PASHTO	0	0%
PILIPINO	0	0%
POLISH	0	0%
PORTUGUESE	0	0%
RUSSIAN	0	0%
SAMOAN	0	0%
SERBIAN	0	0%
SHANGHAI	0	0%
SHONA	0	0%
SIKKIMESE	0	0%
SINDHI	0	0%
SINHALESE	0	0%
SOMALI	0	0%
ѕотно	0	0%
SPANISH	31	50%
SWAHILI	0	0%
SWEDISH	0	0%

TAIWANESE/FORMOSAN/MIN NAN	0	0%
TAMIL	0	0%
TELUGU	0	0%
THAI	0	0%
TIBETAN	0	0%
TIGRINYA	0	0%
TIWA	0	0%
TURKISH	0	0%
UKRAINIAN	0	0%
URDU	0	0%
VIETNAMESE	0	0%
YORUBA	0	0%
Total Responses	62	





esponses /hite sian	Count 44	%
	44	
sian	••	71%
	0	0%
merican Indian or Alaskan Native	3	5%
ack or African American	13	21%
ative Hawaiian or Other Pacific Islander	2	3%
otal Responses	62	
White Asian 0% American Indian or Alaskan Native Black or African American Native Hawaiian or Other Pacific Islander 3% 0% 20% 40%	71%	N = 62)

